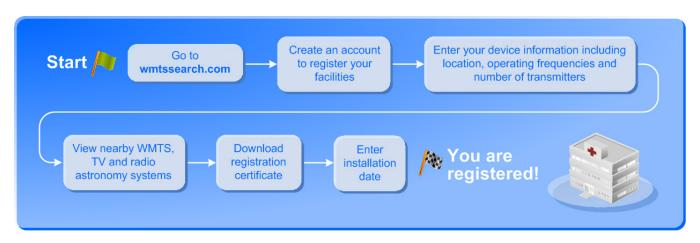


WMTS Registration Database

ASHE, Chicago, IL (Hosted by Comsearch, Ashburn, VA)

Introduction

Welcome to the WMTS Registration Database, ASHE's online interactive registration system, hosted by Comsearch. We have designed the registration process to help you quickly and easily register your WMTS telemetry, as shown here.



WMTS Quick Tour

Step 1: Go to www.wmtssearch.com



Step 2: Create an Account

You will first need to create an account. Select your own login and password, enter your contact information and enter the name and address for each healthcare facility that uses WMTS equipment. You can enter multiple facilities under your account. Select Add Another Facility to enter multiple facilities or select Submit to continue to the summary page.

MTS Facility Registration	
Please enter your contact information below followed by facility information where your WMTS equipment will be installed. If you need assistance, please contact Comsearch at wmtsupport@comsearch.com or 1.800.318.1234.	
FIELDS WITH AN * ARE REQUIRED.	
gin and Password	
User Name:*	
Password:*	
(Password must be exactly 8 characters and include at least 1 number and 1 letter)	
Re-type Password:*	
entact Information	
Name:*	
Department:*	
Address 1:*	
Address 2:	
City:*	
State:*	
ZIP Code:*	
Phone:*	
Email:*	
Fax:	
deral Government or VA Hospitals (if applicable)	
ou are registering a Federal Government or VA hospital, please indicate which type of facility:	
N/A Army Navy HHS, including IHS VA Air Force Coast Guard	
cility Information	
Select this box if facility address is the same as contact address.	
Facility Name:*	
Address 1:*	
Address 2:	
City:*	
State:*	
County:* 🔻	
ZIP Code:*	
Submit Add Another Facility Clear Cancel	
ed help? Contact us at <u>wmtssuppport@comsearch.com</u> or 1.800.318.1234.	

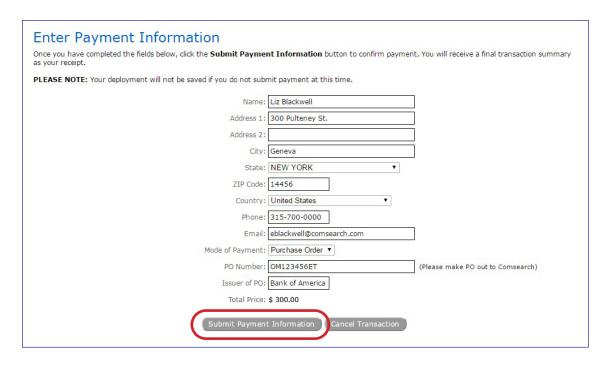
Step 3: Transaction Summary

There is a one-time administrative fee of \$300 per facility. This screen will summarize the facilities that you entered and the total cost. Select Continue to Payment Information to enter your payment details.



Step 4: Payment Information

You will need to enter your billing information and select the Credit Card (CC) or Purchase Order (PO) payment type. If you select credit card, your credit card will be automatically charged with the amount when you select Submit.



Step 5: Purchase Order Certification

If your payment type is PO, you will need to send a copy of the PO to wmtssupport@comsearch.com within 2 business days.

Purchase Order Requirements

PLEASE READ THESE PURCHASE ORDER REQUIREMENTS CAREFULLY BEFORE PROCEEDING.

You must make your purchase order (PO) out to Comsearch and email or fax a copy of the PO to us within 2 business days. If we do not receive the PO within 2 business days, your deployment will be null and void and you will need to perform a new coordination.

E-mail: joanna.lynch@andrew.com Fax number: 703-726-5599

I certify that I am authorized to submit purchase orders for the issuer specified on the previous screen.

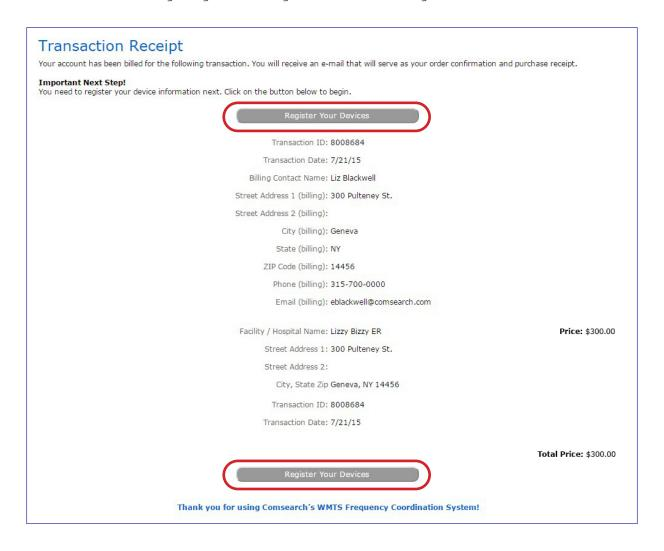
I certify

I do not certify

Step 6: Transaction Receipt

A summary of your facility information and costs is provided. You can print this page for your records. This information will also be emailed to you.

IMPORTANT: You still need to register your telemetry devices. Select the Register Your Devices button to do that!



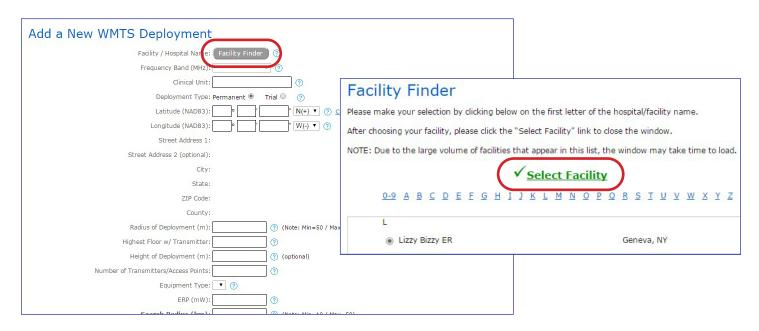
Step 7: Register Your Devices

Select the Add a New WMTS Deployment button.



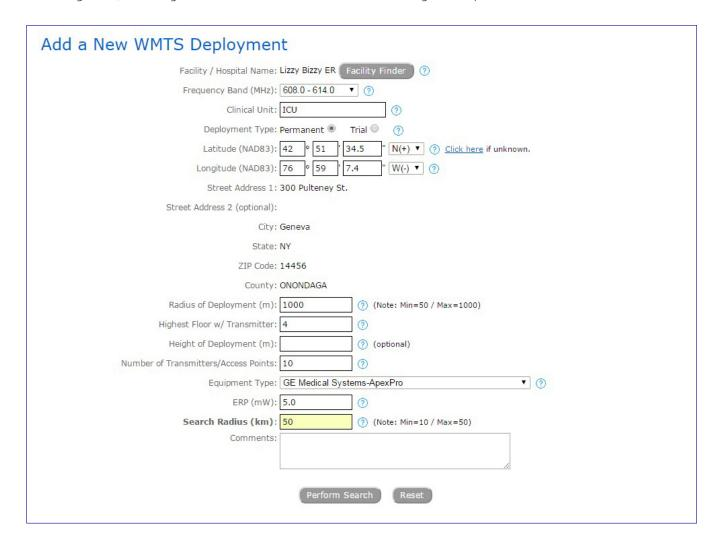
Step 8: Select Your Facility Using the Facility Finder Button

Select the Facility Finder button and search for your hospital. Only facilities you registered will appear. Once you have selected the facility, click on the Select Facility link in the top right corner of the pop-up window.



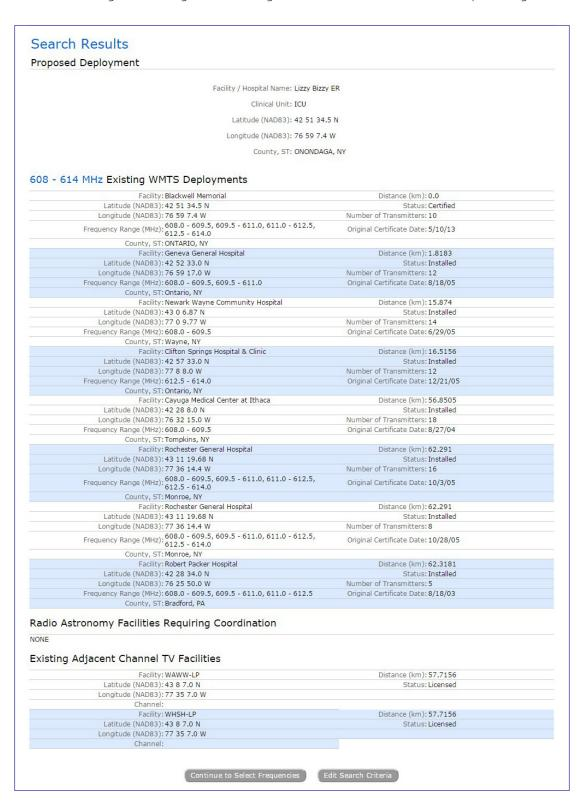
Step 9: Enter Your Deployment Information

Select the frequency band from the drop down menu; only one per registration. Enter the coordinates where the equipment will be located. If you do not know the coordinates, you can contact the vendor or Comsearch for assistance. Enter the remaining fields, including the total number of transmitters (including access points).



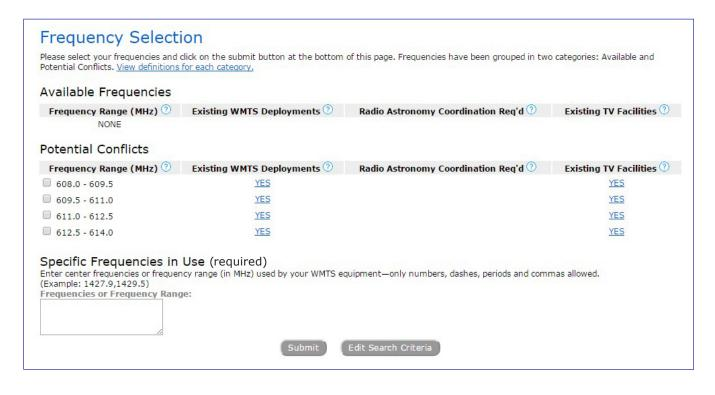
Step 10: View Search Results

This screen displays any nearby facilities with WMTS deployments in the same frequency band, as well as other co-channel or adjacent channel communication systems, including TV stations, radio astronomy facilities and Part 90 telemetry devices. We recommend that you contact your vendor if you are concerned about the close proximity of these systems.



Step 11: Frequency Selection

Select the frequency ranges that will be used by your WMTS devices and list the specific frequencies in use in the text box provided. You can also enter a range in the text box such as 608–614, 1395–1400, or 1427–1429.5 MHz.



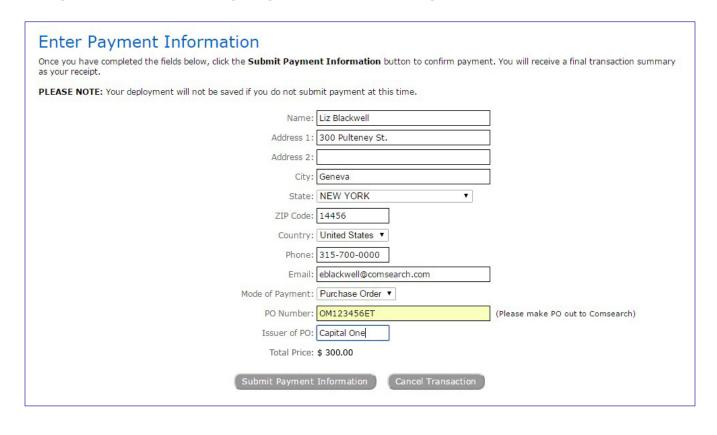
Step 12: Transaction Summary

This screen will summarize the device information that you entered and the total cost based on number of transmitters (see page 16 for pricing). Select Continue to Payment Information to enter your payment details.



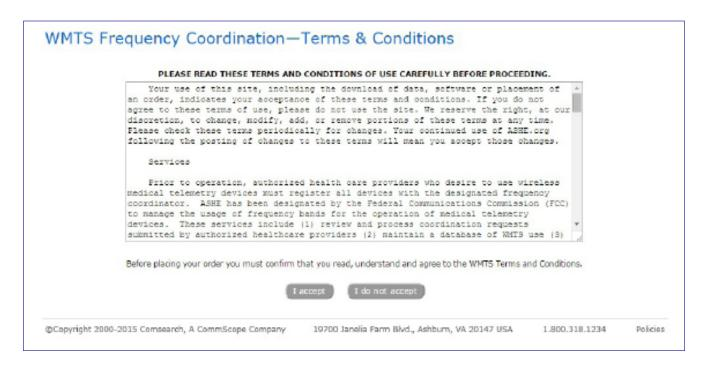
Step 13: Payment Information

You will need to enter your billing information and select the Credit Card (CC) or Purchase Order (PO) payment type. If you select CC, your card will be automatically charged with the amount when you select Submit.



Step 14: Terms and Conditions

You will need to read and accept the terms and conditions of the registration prior to continuing.



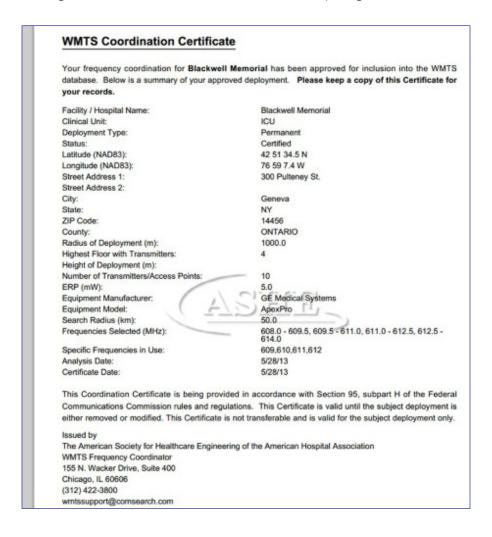
Step 15: Transaction Receipt

A summary of your device registration information and cost is provided. You can print this page for your records. This information will also be emailed to you.

```
Transaction Receipt
Your account has been billed for the following transaction. You will receive an e-mail that will serve as your order confirmation and purchase receipt. If you did not register an e-mail address with your account, you must print this page as your purchase receipt.
                                                              Transaction ID: 8008685
                                                            Transaction Date: 7/21/15
                                                        Billing Contact Name: Liz Blackwell
                                                    Street Address 1 (billing): 300 Pulteney St.
                                                    Street Address 2 (billing):
                                                                City (billing): Geneva
                                                               State (billing): NY
                                                            ZIP Code (billing): 14456
                                                               Phone (billing): 315-700-0000
                                                               Email (billing): eblackwell@comsearch.com
                                                              Deployment ID: 8507623
                                                     Facility / Hospital Name: Lizzy Bizzy ER
                                                                                                                                 Price: $ 300.00
                                                                 Clinical Unit: ICU
                                                           Deployment Type: Permanent
                                                           Latitude (NAD83): 42 51 34.5 N
                                                          Longitude (NAD83): 76 59 7.4 W
                                                            Street Address 1: 300 Pulteney St.
                                                            Street Address 2:
                                                                        City: Geneva
                                                                       State: NY
                                                                    ZIP Code: 14456
                                                                     County: ONONDAGA
                                                       Radius of Deployment: 1000.0
                                               Highest Floor w/ Transmitters: 4
                                                   Height of Deployment (m):
                                                    Number of Transmitters: 10
                                                    Equipment Manufacturer: GE Medical Systems
                                                           Equipment Model: ApexPro
                                                                  ERP (mW): 5.0
                                                     Frequency Range (MHz): 608.0 - 609.5, 609.5 - 611.0, 611.0 - 612.5, 612.5 - 614.0
                                                  Specific Frequencies in Use: 609,610,611,612
                                                                                                                           Total Price: $ 300.00
You need to update your installation date within 30 days or your certificate will expire. You will need to log back into the WMTS system and click on
Update Installation Date on the main menu to enter your installation date.
Your frequency coordination certificate for Lizzy Bizzy ER has been generated. Please download the certificate immediately by selecting the button below.
                                      Thank you for using Comsearch's WMTS Frequency Coordination System!
```

Step 16: Download Your Registration Certificate

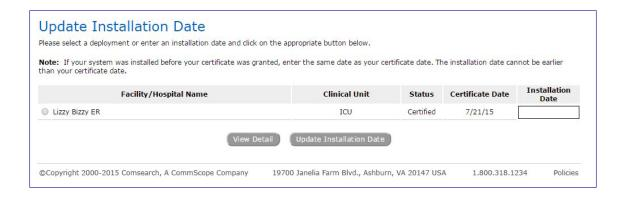
Select the Download Your Registration Certificate button to view, save and print your certificate.



Step 17: Important Final Step—Update Your Installation Date!

You need to update your installation date within 30 days or your certificate will expire. You will need to log back into the WMTS system and click on Update Installation Date on the main menu to enter your installation date.





This concludes our WMTS Quick Tour. Please proceed to www.wmtssearch.com to begin registration. If you need assistance at any time, please contact wmtssupport@comsearch.com.

A summary of the registration fees is provided below for your reference.

Summary of Fees (effective March 15, 2022)

Account Setup Fee: \$300 per facility

Frequency Coordination Fees

608-614 MHz: \$25 per transmitter/access point (MIN \$600/MAX \$2000)

1395-1400 MHz: \$25 per transmitter/access point (MIN \$600/MAX \$2000)

1427-1432 MHz: \$35 per transmitter/access point (MIN \$600/MAX \$2800)

Coordination with Radio Astronomy: \$750 per deployment

(only if necessary)

Coordination with Government Radar: \$750 per deployment

(only if necessary)



Customer Support Center

21515 Ridgetop Circle, Ste. 300 Sterling, VA 20166 USA www.comsearch.com From North America Telephone: 800.318.1234 International Telephone: +1.703.726.5500

@ 2023 Comsearch, A CommScope Company. All rights reserved. (02/10)

Unless otherwise noted, all trademarks identified by ® or TM are registered trademarks or trademarks, respectively, of CommScope, Inc. This document is for planning purposes only and is not intended to modify or supplement any specifications or warranties relating to CommScope products or services. CommScope is committed to the highest standards of business integrity and environmental sustainability, with a number of CommScope's facilities across the globe certified in accordance with international standards, including ISO 9001, TL 9000, and ISO 14001. Further information regarding CommScope's commitment can be found at www.commscope.com/Corporate-Responsibility-and-Sustainability.